

2021 AUSTRIAN GRAND PRIX

01 - 04 July 2021

From	The FIA Formula One Race Director	Document	20
То	All Teams, All Officials	Date	03 July 2021
		Time	09:41

- TitleRace Directors' Event Notes Version 2
- Description Event Notes Version 2

Enclosed 2021 Austrian F1 Grand Prix Event Notes V2 Doc 20.pdf

Michael Masi

The FIA Formula One Race Director



2021 AUSTRIAN GRAND PRIX

01 – 04 July 2021

From	The FIA Formula One Race Director	Document	20
То	All Teams, All Officials	Date Time	3 July 2021 09:45

EVENT NOTES VERSION 2 General Instructions

1) Pit lane map

- 1.1 Safety Car lines.
- **1.2** The location of the pit entry and the pit exit.
- **1.3** Designated garage areas.
- **1.4** Safety Car position for first lap and rest of race.
- **1.5** Blue flag marshal at the pit exit.
- **1.6** Track light panels displaying pit entry status.

2) <u>Pirelli Event Preview</u>

2.1 With reference to Article 24.4(a) of the Sporting Regulations see the attached document provided by the official tyre supplier.

3) Red zones for photographers in the pit lane during practice sessions

3.1 See the attached drawing.

4) Track light panels

4.1 The FIA track light panels have been installed in the positions shown on the circuit map. In accordance with Appendix H to the ISC the light signals have the same meaning as flag signals.

5) Track light panel displaying pit entry status

- **5.1** The light panel indicated on the pit lane map will display a flashing yellow arrow if cars are required to use the pit lane once the Safety Car has been deployed during the race.
- **5.2** The light panel indicated on the pit lane map will display a flashing red cross if the pit lane is closed at any point during the race.

6) Drivers leaving their pit stop position in the pit lane

- 6.1 For safety reasons, no car should be driven from its pit stop position at any time unless:
 - a) It has first been driven into the pit stop position having just entered the pit lane from the track, and;
 - b) It is then driven immediately back onto the track from the pit stop position.

7) Observing yellow flags during free practice and qualifying

- 7.1 Double waved: Any driver passing through a double waved yellow marshalling sector must reduce speed significantly and be prepared to change direction or stop. In order for the stewards to be satisfied that any such driver has complied with these requirements it must be clear that he has not attempted to set a meaningful lap time, for practical purposes this means the driver should abandon the lap (this does not necessarily mean he has to pit as the track could well be clear the following lap).
- **7.2** Single waved: Drivers should reduce their speed and be prepared to change direction. It must be clear that a driver has reduced speed and, in order for this to be clear, a driver would be expected to have braked earlier and/or discernibly reduced speed in the relevant marshalling sector.

Drivers should not overtake any car in a single waved yellow marshalling sector unless it is clear that a car is slowing with a completely obvious problem, e.g. obvious accident damage or a deflated tyre.

8) In laps during qualifying and reconnaissance laps

8.1 In order to ensure that cars are not driven unnecessarily slowly on in laps during and after the end of qualifying or during reconnaissance laps when the pit exit is opened for the race, drivers must stay below the maximum time set by the FIA between the Safety Car lines shown on the pit lane map. You will be informed of the maximum time after the first day of practice.

9) Parc Fermé Cameras

9.1 To assist with the revised FIA Event procedures, the Parc Fermé cameras must be uncovered and operational at all times during the Event.

10) Operational personnel curfew

- **10.1** Boards warning anyone attempting to enter the paddock that the curfew is in operation will be placed immediately before the turnstiles at the appropriate times.
- **10.2** At this Event, Personnel will be permitted to enter the Paddock 30 minutes prior to the curfew to assist social distancing. No work is permitted to be undertaken until the curfew has ended.

11) Tyre Blanket Usage during Pit Stops in the Race

11.1 For reasons of safety, tyre blankets are not permitted in the Pit Lane at any time during the race.

12) Lapping during the race

12.1 The ISC requires drivers who are caught by another car about to lap him to allow the faster driver past at the first available opportunity. The F1 Marshalling System has been developed in order to ensure that the point at which a driver is shown blue flags is consistent, rather than trusting the ability of marshals to identify situations that require blue flags.

As it was at the end of last season the system will be set to give a pre-warning when the faster car is within 3.0s of the car about to be lapped, this should be used by the team of the slower car to warn their driver he is soon going to be lapped and that allowing the faster car through should be considered a priority. When the faster car is within 1.2s of the car about to be lapped blue flags will be shown to the slower car (in addition to blue light panels, blue cockpit lights and a message on the timing monitors) and the driver must allow the following driver to overtake at the first available opportunity.

It should be noted that the aim of using F1MS is to ensure consistent application of the rules, additional instructions may also be given by race control when necessary.

Event Specific Instructions

13) Formula 1 Sporting Regulations Article 21.6

13.1 In accordance with the provisions of Article 21.6a)i), this Event is a Closed Event.

14) Changes to the circuit

14.1 Other than routine maintenance nothing of note.

15) Specific Technical Procedures for Closed Events

- **15.1** The provisions of Technical Directive Ref: TD012 Issue A and TD003 Issue D must be complied with at all times during the Event.
- **15.2** Any tyres that are removed from a car and could be re-used during a session should be presented for scanning before being rewrapped and reheated. If time constraints do not permit this then all tyres used during a session must be presented to the tyre checker at the front of the garage at the end of any session. This applies to dry, wet and intermediate tyres.
- **15.3** Both TD012 Issue: A and TD003 Issue D will be amended after the Event to reflect any additional operational requirements as required.

16) Weighing and weighing platform

- 16.1 The FIA weighing platform will be available for teams to use at the following times, however, no more than 8 team personnel may be present during any visit. Each visit should last no more than 10 minutes unless no other team is waiting in the pit lane:
 - a) From 11:30 on Thursday until 10:30 on Friday.
 - b) From 12:30 on Friday until 14:30 on Saturday (between 13:00 and 14:30 on Saturday each visit will be restricted to five (5) minutes).
 - c) From when the cars are returned to the teams after qualifying until 19:30 on Saturday.
 - d) From 10:00 until 11:00 and 13:00 until 14:20 on Sunday.

Any team found to be abusing the time limits set out above, which we will be enforced by FIA security personnel and our own CCTV, will not be permitted to use the weighbridge again during the Event.

16.2 Whilst waiting in the pit lane, the use of tyre blankets is not permitted.

17) Support Races

17.1 Team Barrier placement

- a) Team barrier placement prior to and during all support category practice sessions and races: No more than two (2) metres from the garages.
- b) It is not permitted to push cars to the weighing area at any time a support category is in pit lane.

17.2 Support Category Movements

- a) Support Crews and Trolleys will be released into Pit Lane no earlier than 20 minutes prior to the opening of Pit Exit for their respective sessions.
- b) Support Category competition vehicles will be released from the marshalling area no earlier than 15 minutes prior to the opening of Pit Exit for their respective sessions.

18) <u>Practice starts</u>

18.1 Practice starts may be carried out on the track at the end of each free practice session, none may be carried out in the pit lane. Any car on the track when the chequered flag is shown may then complete another lap and, instead of entering the pits, proceed to the grid and carry out a practice start.

All drivers carrying out a practice must do so by pulling as far forward on the grid as possible and, if necessary, should wait for others to carry out a start before getting to a grid position further forward. Under no circumstances should a driver make a practice start if another car is still stationary in front of him on the same side of the grid.

If any driver appears to be disregarding any of the above a red flag will be displayed and the possibility to carry out any further starts will be immediately terminated.

18.2 For reasons of safety and sporting equity, cars may not stop in the fast lane at any time the pit exit is open without a justifiable reason (a practice start is not considered a justifiable reason).

19) Lines or bollards at the Pit Entry and Pit Exit

- **19.1** In accordance with Chapter 4 (Section 5) of Appendix L to the ISC drivers must keep to the right of the solid white line at the pit exit when leaving the pits.
- **19.2** For safety reasons drivers must keep to the right of white line preceding the pit entry which starts approximately 50m before Turn 9.
- **19.3** Except in the cases of force majeure (accepted as such by the Stewards), the crossing by any part of the car, in any direction, of the white line immediately prior to the pit entry or of the painted area, between the pit entry and the track, by a driver who, in the opinion of the Stewards, had committed to entering the pit lane is prohibited.

20) <u>DRS</u>

- **20.1** DRS Detection will be automatically disabled in each individual zone if any of the light panels in that particular zone are displaying yellow. The zone and corresponding light panels are as follows:
 - a) Zone 1: Panels 3, 4, 5
 - b) Zone 2: Panels 6, 7, 8
 - c) Zone 3: 15, 1, 2

21) Track Limits

21.1 Turns 9 Exit

a) A lap time achieved during any practice session or the race by leaving the track and cutting behind the red and white kerb on the exit of Turn 9, will result in that lap time being invalidated by the stewards.

21.2 Turn 10 Exit

a) A lap time achieved during any practice session or the race by leaving the track and cutting behind the red and white kerb on the exit of Turn 10, will result in that lap time and the immediately following lap time being invalidated by the stewards.

21.3 General – Turn 9 Exit, Turn 10 Exit

- a) Each time any car fails to negotiate Turn 9 Exit and/or Turn 10 Exit by using the track as described above, teams will be informed via the official messaging system.
- b) On the third occasion of a driver failing to negotiate Turn 9 Exit and/or Turn 10 Exit by using the track as described above during the race, he will be shown a black and white flag, any further cutting will then be reported to the stewards.
- c) In all cases detailed above, the driver must only re-join the track when it is safe to do so and without gaining a lasting advantage.
- d) The above requirements will not automatically apply to any driver who is judged to have been forced off the track, each such case will be judged individually.

22) Fire extinguishers around the circuit

22.1 Indicated by white boards with a red fire extinguisher image attached to the debris fences and barriers.

23) Places to remove cars from the track

- 23.1 Indicated by fluorescent orange panels on the barriers.
- **23.2** Should a car stop on the track during a session, the driver must keep all of their protective clothing (Helmet, Gloves, etc) on until they have returned to their garage

24) Driving Unnecessarily Slowly - Article 27.4

24.1 General

- a) Each Competitor and Driver is reminded of the provisions of Article 27.4 of the Formula 1 Sporting Regulations.
- b) For reasons of safety, during each practice session, acts such as weaving across the track to hinder another car may be referred to the stewards.
- c) During Free Practice session 3 and the Qualifying Practice, the time published in accordance with Item 8 of the Race Directors Event Notes will be used as a guide by the stewards to determine if a Driver is considered to be driving unnecessarily slowly on an out lap or any other lap that is not a fast lap or in lap.
- d) For the avoidance of doubt, the pit exit, as defined in Article 28.2 of the F1 Sporting Regulations is considered a part of the track and the provisions of Article 27.4 apply in this area.

24.2 Turns 9-10

 a) During any practice session, any driver intending to create a gap in front of him in order to get a clear lap should not attempt to do this between the entry to Turn 9 through to the exit of Turn 10. Any driver seen to have done this will be reported to the stewards as being in breach of Article 27.4 of the Sporting Regulations.

25) Sporting Regulations Article 36.4

25.1 In addition to the provisions of Article 36.4, and for reasons of safety, tyre blankets must be disconnected from any power supply at the five-minute signal and must not be reconnected during the start procedure, unless the delayed start signal is shown.

26) Access to the grid prior to the Start Procedure

26.1 To assist social distancing in accessing the grid prior to the commencement of the start procedure, Team personnel and equipment will be granted access to the grid from 1400hrs on Sunday 4th July.

27) <u>Removing cars from the grid</u>

27.1 Through the two gates in the pit wall, the first is located adjacent to grid position 1 and the second located adjacent to grid position 12.

28) Car number light panels for the start

28.1 On the right-hand side of the grid.

29) Post-race parc fermé

29.1 All cars must enter the pit lane and, with the exception of the first three (3), should be driven directly to the weighing area at the pit entry. The first three (3) cars must follow the post-race procedure which will be distributed prior to the start of the race.

30) Usage of Pirelli Development Tyres

- **30.1** In addition to the provisions of Article 24.4e) of the Sporting Regulations the following additional requirements will apply:
 - a) Each car must undertake a minimum of twelve (12) timed laps on this development tyre. For the avoidance of doubt this will be crossing the Line on the Track and not include in and out laps.
 - b) To assist the Tyre Supplier with their information gathering, it would be beneficial if each car from a competitor was running differing fuel loads and run types during this time. Pirelli will contact each competitor to gain an understanding of their proposed run plan when using these tyres.
 - c) The specific prescriptions for these development tyres provided by Pirelli must be followed when using these tyres.

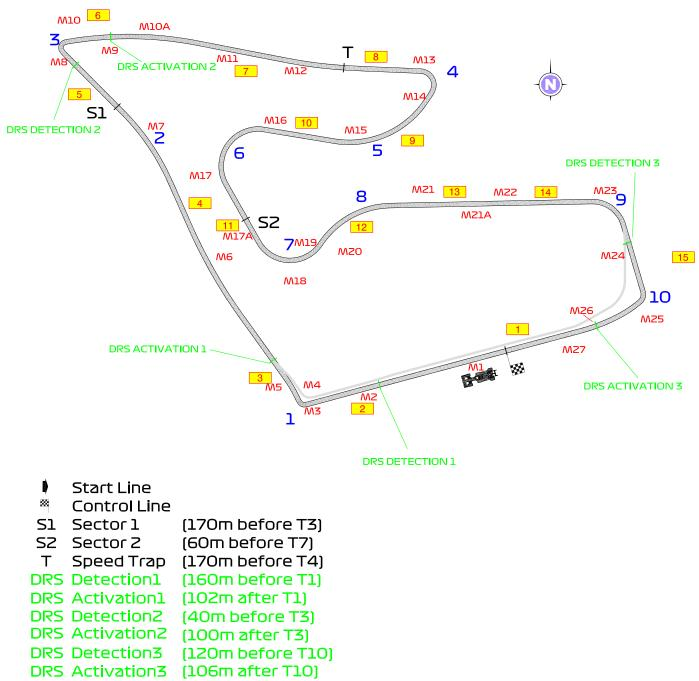
31) Any other business

Michael Masi FIA Formula One Race Director



FORMULA 1 BWT GROSSER PREIS VON STEIERMARK 2021 - Spielberg FORMULA 1 BWT GROSSER PREIS VON OSTERREICH 2021 - Spielberg

Circuit Map

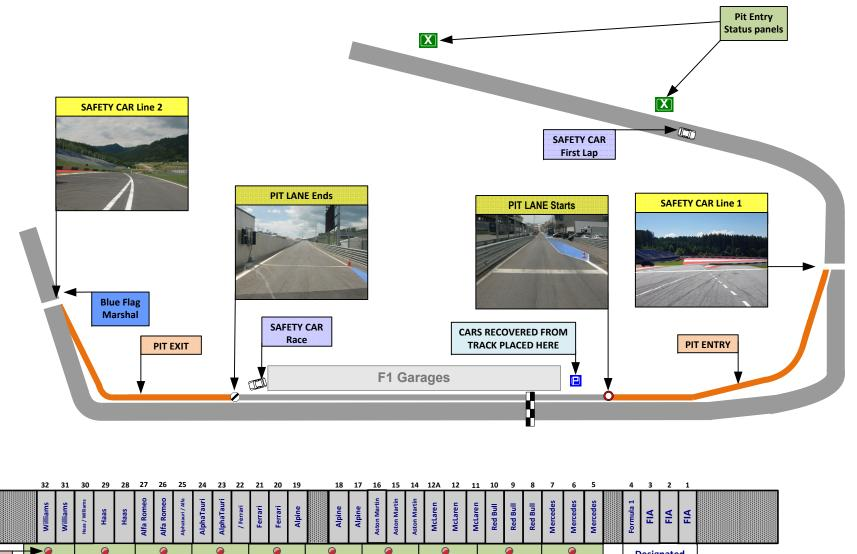


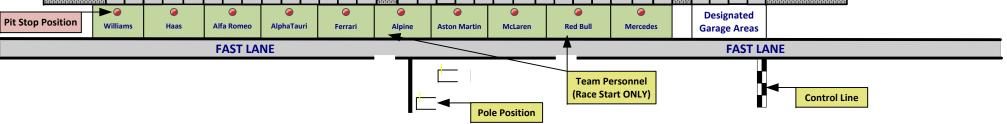
- **15** Corner Numbers
- MZZ Marshal Post
- FIA Marshal Light No.

Circuit Centreline Length = 4.318km

^{© 2021} Formula One World Championship Limited The F1 FORMULA 1 logo, F1 logo, FORMULA 1, FORMULA ONE, F1, FIA FORMULA ONE WORLD CHAMPIONSHIP, GRAND PRIX and related marks are trade marks of Formula One Licensing BV, a Formula 1 company. The FIA logo is a trade mark of the Fédération Internationale de l'Automobile. All rights reserved.





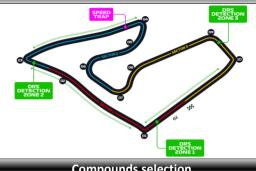




In agreement with the FIA and in accordance with Article 24.4 a) of the F1 Sporting Regulations, this document contains the prescriptions for the operation of tyres during the following event.

Document version: 1 issue: A

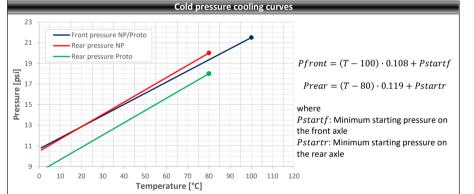
Grand Prix of Austria 02/07-04/07/2021 (21R09SPI)



Compounds selection					
Compound	FL	FR	RL	RR	Mandatory race ty
C3	3W1	3W2	3W3	3W4	C3
C4	4Y1	4Y2	4Y3	4Y4	63
C5	5R1	5R2	5R3	5R4	
Prototype	67T	68T	69T	70T	
Intermediate	33X	35X	37X	39X	Q3 tyre
Wet	34Y	36Y	37Y	39Y	C5

Prescriptions ~ . ..

	Mimimum Starting P			Minimum re-heat	Expected stabilized	Camber limit	Blistering
	Slicks	Inter	Wet	pressure for slicks	running pressure	Camper limit	sensitivity
Front NP	21.5 psi	22.5 psi	21.5 psi	21.0 psi	≥22.5 psi	-3.50 °	Medium
Rear NP	20.0 psi	19.0 psi	18.0 psi	19.5 psi	≥21.0 psi	-1.75 °	Medium
Front Proto	21.5 psi	-	-	21.0 psi	≥22.5 psi	-3.50 °	Medium
Rear Proto	18.0 psi	-	-	17.5 psi	≥19.0 psi	-1.75 °	Medium



Maximum heating times and temperatures (tread & sidewall)



• Temperatures refer to tyre tread and side wall temperatures, not blanket or controller set-point temperatures. • Tyres may only be heated prior to the session in which they are intended to be used.

• The temperatures apply at all times during the event.

Tyres notes

Not permitted to switch tyres from their originally allocated position.	All temperature limits apply to the actual tyre surface temperature,	
• Do not subject tyres to large deformation or heavy impact.	measured with the IR gun detailed in the TD003.	
• Do not leave fitted tyres exposed at an air temperature lower than 15°C and/or any UV emission.	 STORAGE temperature is the recommended temperature the tyre can stay in blankets without time limit. 	
 Revised prescriptions could be issued during the race weekend in accordance with TD003. 	 BLANKET HEATING TIME for each temperature range to be counted from the moment the blanket control unit is set to reach its targeted temperature within its correspondent interval. 	

General notes

Teams are kindly reminded that the following will be subject to FIA checks during the event:

- Starting pressures Cold pressures (according to the cold pressure cooling curves)
- · Re-heat pressures
- EOS Camber
- Maximum tyre temperatures in blankets
- Tyre swapping

